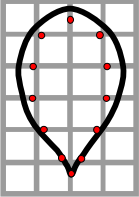




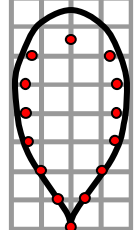
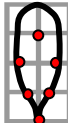
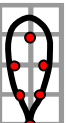
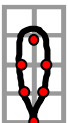

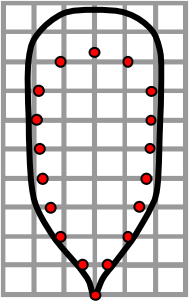
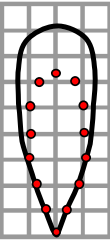
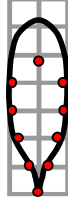


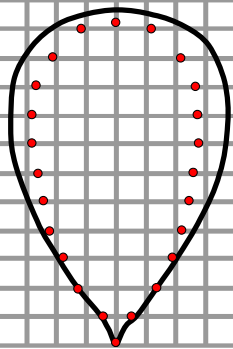
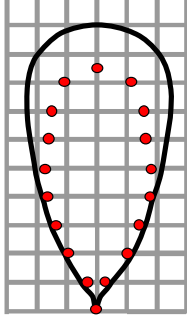
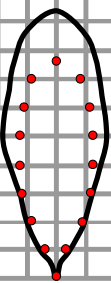
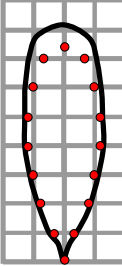
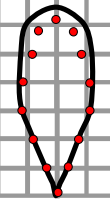


LV-MaxSonar®-EZ beam patterns	EZ0™	EZ1™	EZ2™	EZ3™	EZ4™
Detection pattern to a 1/8 inch diameter dowel.					
Detection pattern to a 1/4 inch diameter dowel.					
Detection pattern to a 1 inch diameter dowel.					
Detection pattern to a 3 1/4 inch diameter dowel.					

-5V
 • 3.3V
 V+ supply voltage,
 (Distances overlaid on a 1 foot grid.)